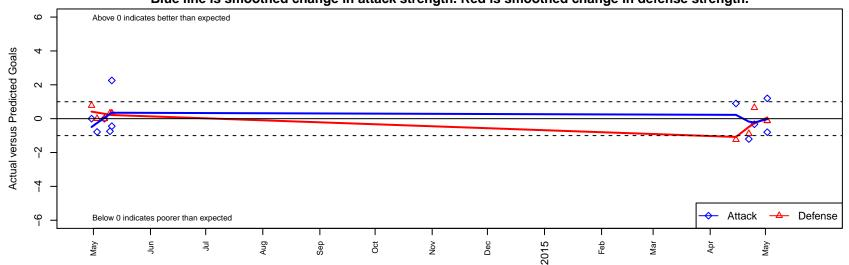
Lakeland Nighthawks B98

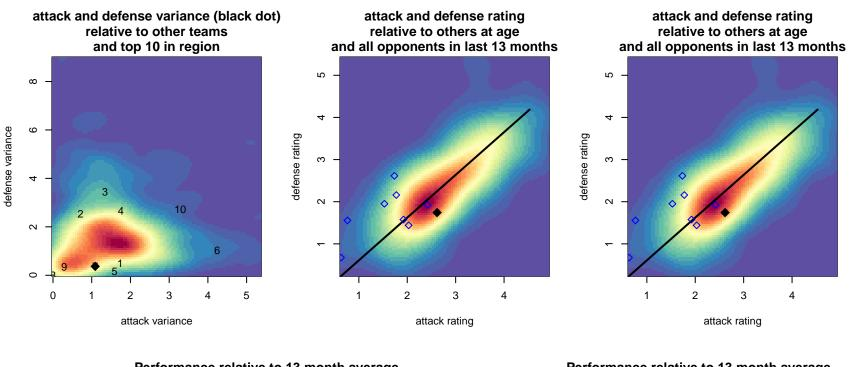
, ID B98 total strength=1429 attack=13.68 defense=5.71 spr league = Spr NWL High School 15/16 U18 alt names used: Lakeland Nighthawks LAKELAND NIGHTHAWKS (ID) Venues played: 2013 Spr NWL U15/16 U16 2014 HotShot U15 2014 Spr NWL High School 15/16 U18

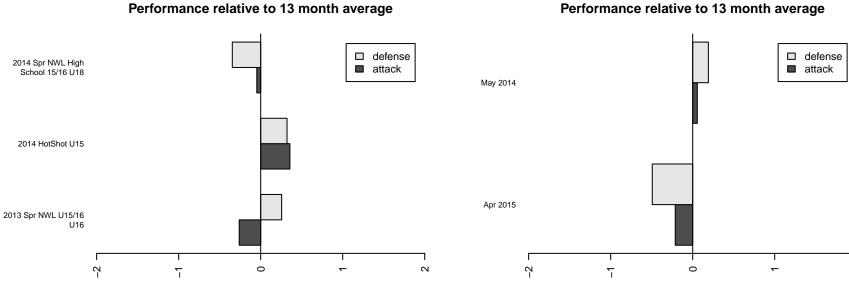
Lakeland Nighthawks B98

Dots are actual minus expected GF (blue circles) and GA (red triangles).

Blue line is smoothed change in attack strength. Red is smoothed change in defense strength.

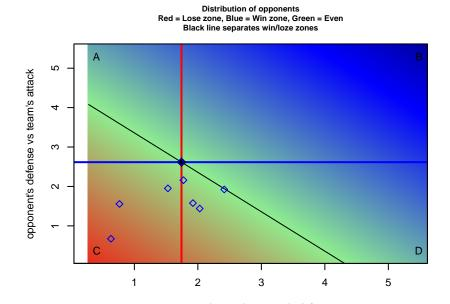






average number of goals per game relative to expected

average number of goals per game relative to expected



opponent's attack vs team's defense olot. A=Neither has attack advantage, B=Opponent has both attack and defense advantage, C=Opponent has both attack and defense disadvantage, D=Both have

date	home		away		venue	pred.home	pred.away
2015-05-02	Lakeland Nighthawks B98	2	Sandpoint Strikers B99	1	2014 Spr NWL High School 15/16 U18	2.80	0.87
2015-05-02	Sandpoint Strikers B99	1	Lakeland Nighthawks B98	4	2014 Spr NWL High School 15/16 U18	0.87	2.80
2015-04-25	Quad City Fusion B98	0	Lakeland Nighthawks B98	2	2014 Spr NWL High School 15/16 U18	0.65	2.33
2015-04-22	Lakeland Nighthawks B98	1	Sting SC B98	2	2014 Spr NWL High School 15/16 U18	2.20	1.11
2015-04-15	Lakeland Nighthawks B98	4	Sting SC B99	2	2014 Spr NWL High School 15/16 U18	3.10	0.76
2014-05-11	Lakeland Nighthawks B98	6	Electric City SC Black B98	0	2014 HotShot U15	6.44	0.32
2014-05-11	Lakeland Nighthawks B98	5	Helena Arsenal B98	0	2014 HotShot U15	2.74	0.32
2014-05-10	Helena Arsenal B98	0	Lakeland Nighthawks B98	2	2014 HotShot U15	0.32	2.74
2014-05-07	Sandpoint Strikers B98	1	Lakeland Nighthawks B98	1	2013 Spr NWL U15/16 U16	0.99	1.00
2014-05-03	Lakeland Nighthawks B98	4	QC Fusion B97	0	2013 Spr NWL U15/16 U16	4.78	0.00
2014-04-30	Sting SC Thompson B97	1	Lakeland Nighthawks B98	2	2013 Spr NWL U15/16 U16	1.78	2.00